# NOW IN STOCK!

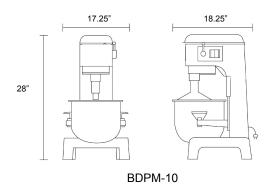
## MIX IT ON A BIGGER SCALE with

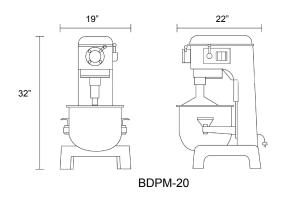


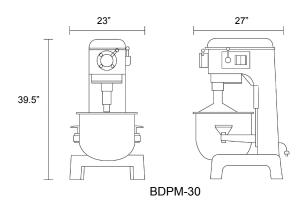
Model Number	BDPM-10	BDPM-20	BDPM-30	BDPM-60
Description	Planetary Mixer 10 Qt.	Planetary Mixer 20 Qt.	Planetary Mixer 30 Qt.	Planetary Mixer 60 Qt.
Volts	120V	120V	120V	220V
Wattage	600W	1100W	1800W	2200W
Amps	5	9	15	10
Horsepower	0.75 HP	1.5 HP	2.4 HP	3 HP
NEMA Plug	5-15P	5-15P	5-15P	6-20P
Speeds	Three	Three	Three	Three
RPMs	113/184/341	108/199/382	84/151/270	72/127/262
<b>Hub Attachment</b>	N/A	#12	#12	#12
Timer	N/A	0-60 minutes	0-60 minutes	0-60 minutes
Overall Dimensions (in)	17.25"W × $18.25$ "D × $28$ "H	$19$ "W $\times$ 22"D $\times$ 32"H	$23"W \times 27"D \times 39.5"H$	$26$ "W $\times$ $30.3$ "D $\times$ $52$ "H
Shipping Dimensions (in)	21.25"W × 19"D × 28"H	$24.75$ "W $\times$ $22.25$ "D $\times$ $34.25$ "H	$28"W \times 25.25"D \times 44.5"H$	28.25"W × 33.5"D × 58.5"H
Net Weight (lbs)	125 lbs	205 lbs	345 lbs	661 lbs
Gross Weight (lbs)	157 lbs	250 lbs	394 lbs	734 lbs

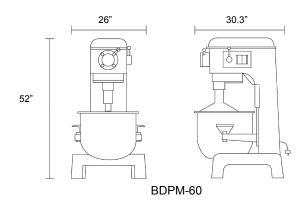
### **BLACK DIAMOND**

#### **Planetary Mixers** by Admiral Craft









#### **CONSTRUCTION**

- · Heavy duty construction
- · Stainless steel wire safety guard around bowl
- Stainless steel bowl clamps hold mixing bowl securely in place
- · Rubber inserts on feet for stability

#### **OPERATION**

- · Powerful motors
- Direct drive 100% gear driven transmission for consistent mixing speed
- · Three fixed mixing speeds with easy shift
- · Push button On/Off Switch
- 60 minute time on the BDPM-20, BDPM-30 & BDPM-60 models

#### **ATTACHMENTS**

- · Includes wire whisk, dough hook and flat beater
- · Stainless steel mixing bowl
- · BDPM-20, BDPM-30 & BDPM-60 feature a #12 hub for meat grinding attachments

#### **CERTIFICATIONS**

· ETL Listed and ETL Sanitation