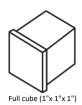


UNDERCOUNTER ICE MACHINES



Model	Product ID	Cube	Capacity		
KUF360-1A	300008	Full	362 Lbs/24 Hr		

STANDARD FEATURES

- 108 pound bin capacity
- Produces 'full cube' style ice cubes
- Polyethylene, one piece, rotomolded bin interior for durability and longevity
- Enhanced water distribution improves water flow
- High efficiency evaporator helps limit wasted water and energy usage
- Easily removable panels increase ease of serviceability
- Advanced electronic board diagnoses all possible faults and controls all machine operations
- 304 stainless external frame for resistance

WARRANTY

Kintera ice machines are warranted to be free from defects in material and workmanship under normal use and service for a period of 2 years for parts and labor. The compressor and evaporator carry an additional 3 year warranty for the part only.

Items	Description					
Refrigerant	R290					
Ambient Temp Range	41 - 109F					
Water Temp Range	41 - 95F					
Water Pressure Range	14.5 - 87 psi					
Cubes Per Cycle	144					
Approvals	NSF, ETL					
Materials	304 Stainless Steel					



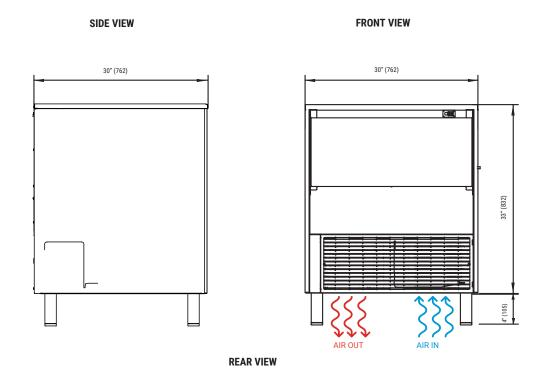
Items	Description				
Accessories Included	Ice Scoop				
	<u> </u>				

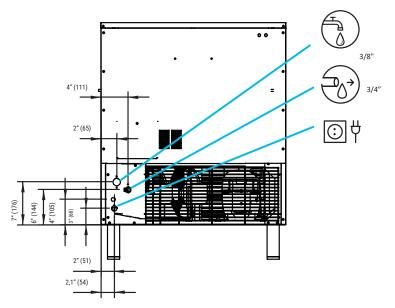
Not Included	Casters (adds 4" to base height)				
	Glides (adds 1/2" to base height)				

Kintera Customer Service: (833) KINTERA (546-8372)

Kintera Warranty Service: (866) 909-2855







Model	Kwh/100 lbs	(Gal/100 Pro	Ice Production	Ice Production (90/70)	External Dimensions			Circuit Wires	Voltage /Hz /ph	Amp	Heat Rejected	Net Weight	Crated Weight
			(70/50)		W	D	н		/112 / PII		(BTU/hr)	(lbs)	(lbs)
KUF360-1A	4.2	20.6	362	293	30"	30"	32.8"	3	115/60/1	8.7	5,353	178	191

*6" leg height not included

*Crated dimensions (33 x 33 x 38)

* All dimensions in inches (and mm)

*Cubic Volume: 23.25ft

*Freight Class 92.5

Kintera Customer Service: (833) KINTERA (546-8372)

Kintera Warranty Service: (866) 909-2855

