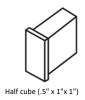


UNDERCOUNTER ICE MACHINES



Model	Product ID	Cube	Capacity		
KUH360-1A	300004	Half	362 Lbs/24 Hr		

STANDARD FEATURES

- 108 pound bin capacity
- Produces 'half cube' style ice cubes
- Polyethylene, one piece, rotomolded bin interior for durability and longevity
- Enhanced water distribution improves water flow
- High efficiency evaporator helps limit wasted water and energy usage
- Easily removable panels increase ease of serviceability
- Advanced electronic board diagnoses all possible faults and controls all machine operations
- 304 stainless external frame for resistance

WARRANTY

Kintera ice machines are warranted to be free from defects in material and workmanship under normal use and service for a period of 2 years for parts and labor. The compressor and evaporator carry an additional 3 year warranty for the part only.

Items	Description				
Refrigerant	R290				
Ambient Temp Range	41 - 109F				
Water Temp Range	41 - 95F				
Water Pressure Range	14.5 - 87 psi				
Cubes Per Cycle	288				
Approvals	NSF, ETL				
Materials	304 Stainless Steel				



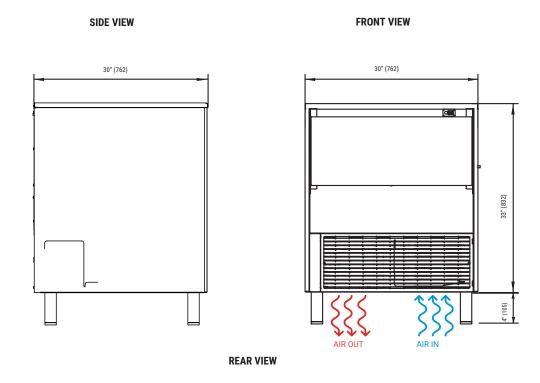
Items	Description					
Accessories Included	Ice Scoop					

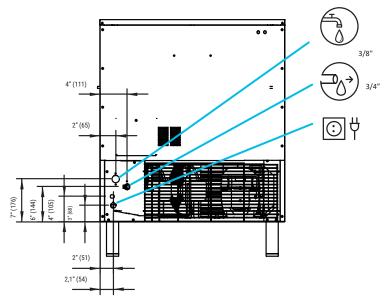
Not Included	Casters (adds 4" to base height)				
	Glides (adds 1/2" to base height)				

Kintera Customer Service: (833) KINTERA (546-8372)

Kintera Warranty Service: (866) 909-2855







* All dimensions in inches (and mm)

Me	Model	Kwh/100 lbs	(Gal/100 Prod	Ice Production	Ice Production	External Dimensions			Circuit Wires	Voltage /Hz /ph	Amp	Heat Rejected	Net Weight	Crated Weight
				(70/50)	(90/70)	W	D	н		/112 / pii		(BTU/hr)	(lbs)	(lbs)
	KUH360-1A	4.2	20.6	362	293	30"	30"	32.8"	3	115/60/1	8.7	5,353	178	191

*6" leg height not included

*Crated dimensions (33 x 33 x 38)

*Cubic Volume: 23.25ft

*Freight Class 92.5

Kintera Customer Service: (833) KINTERA (546-8372)

Kintera Warranty Service: (866) 909-2855

